

Outline

Overview	
Overview	•

- 2H and FY 2022 Results
- Commitment to Sustainability
 17
- Additional Information

Constituent of:







Awards and Accreditations¹:

Signatory of:











^{1.} Keppel Infrastructure Fund Management Pte Ltd is a signatory to the United Nations-supported Principles for Responsible Investment, under the membership of Keppel Capital.





Largest SGX-listed Diversified Infrastructure Business Trust

Providing exposure to the resilient and growing global infrastructure sector

S\$7.3b AUM

Portfolio of scale providing global access to attractive real assets

12 evergreen businesses and concession assets

underpinned by strong secular tailwinds

10 mature economies

Focused on investment grade jurisdictions with well-developed regulatory frameworks and strong sovereign credit ratings







NORWAY and SWEDEN

ENERGY TRANSITION

 European Onshore Wind Platform



KINGDOM OF SAUDI ARABIA ENERGY TRANSITION

Aramco Gas Pipelines Company



GERMANY ENERGY TRANSITION

■ Borkum Riffgrund 2 (BKR2)



THE PHILIPPINES

DISTRIBUTION & STORAGE

 Philippine Coastal Storage & Pipeline Corporation (Philippine Coastal)



SOUTH KOREA

ENVIRONMENTAL SERVICES

 Eco Management Korea Holdings (EMKH)



SINGAPORE

ENERGY TRANSITION

- City Energy
- Keppel Merlimau Cogen Plant



ENVIRONMENTAL SERVICES

- Senoko Waste-to-Energy (WTE) Plant
- Keppel Seghers Tuas WTE Plant
- Keppel Seghers Ulu Pandan NEWater Plant
- SingSpring Desalination Plant



AUSTRALIA & NEW ZEALAND

DISTRIBUTION & STORAGE

Ixom



Building the Infrastructural Foundation for a Sustainable Future

Focus on evergreen, yield accretive businesses and assets that will benefit from secular growth trends



2 WTE plants with a combined capacity to treat approx. 40% of municipal incinerable waste, and diverting waste from landfill



Capable of processing up to 16% of desalinated water and 26% of NEWater supply in Singapore



Made headways in renewable energy market in 2022: ~10% of AUM as at 31 Dec 2022



Energy Transition:

Supports the transition to a low-carbon economy

- City Energy
- Keppel Merlimau Cogen Plant
- Aramco Gas Pipelines Company
- European Onshore Wind Platform
- Borkum Riffgrund 2 (BKR2)

Environmental Services

Provides the essential services that protect human health and safeguard the environment

- Keppel Seghers Ulu Pandan NEWater Plant
- SingSpring Desalination Plant
- Senoko WTE Plant
- Keppel Seghers Tuas WTE Plant
- Eco Management Korea Holdings

Distribution & Storage

Supports the circular economy, driving economic growth

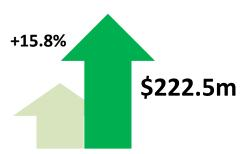
- Ixom
- Philippine Coastal



FY 2022 Highlights

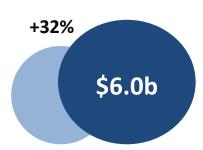
Strong performance supported by portfolio growth and transformation





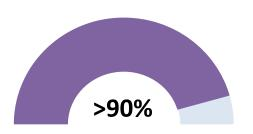
Supported by higher contributions from Ixom and distributions from Aramco Gas Pipelines Company (AGPC)

Total Assets



Enlarged footprint with investments in AGPC, wind farm assets in Europe and leading waste platform in South Korea

Well-insulated from inflation



>90% of businesses and assets with cost pass through mechanism and availability-based revenue model

Higher EBITDA

+26.6%

Higher FY 2022 EBITDA of \$402.0m¹

DPU growth

3.82 cents

for FY 2022, 1% higher than FY 2021's 3.78 cents

Portfolio Revaluation

\$7.3b in AUM²

Appointed EY for inaugural annual portfolio revaluation

Loans hedged

72.0%³

of floating interest rates hedged as at 31 Dec 2022

^{1.} Excludes gain on Ixom's divestment of Fiji business (\$\$0.5m), one-off acquisition related cost incurred for new investments (\$\$58.8m), impairment loss on the Lista onshore wind farm in Norway (\$\$7.7m) and investment in Philippine Coastal (\$68.1m), unrealized exchange gain (\$\$0.4m), and fair value gain on the investment in AGPC (\$\$20.8m). Group adjusted EBITDA would be \$\$289.1m without the adjustments.

^{2.} Represents KIT's equity stake in the Enterprise Value of its investments plus cash held at the Trust.

^{3.} Excluding the equity bridge loans utilised in 2022 to partially fund the acquisitions of EMK and BKR2, loans hedged would be ~90%.

Driving Portfolio Growth through New Acquisitions

Expanding presence to AA and AAA-rated countries in Asia and Europe

2019 2021

Feb 2019

Acquired 100%

stake in Ixom

2022: Increased Total Assets by 32% to \$6.0b as at end-Dec 2022

Jun 2022

30% stake in the

SingSpring

Jun 2022

Entered term sheet to acquire 100% economic interest in Keppel Marina

Sep 2022



Acquired a 13.4% interest in a European **Onshore Wind** Platform, with three wind farms across Norway and Sweden

Dec 2022 Oct 2022

Acquired a 52%

interest in Eco

Management Korea

an integrated waste

platform in South

Korea



Acquired a 20.5% interest in BKR2, an offshore wind farm in Germany

Jan 2021

Acquired 50% interest in **Philippine Coastal**



Acquired 49% stake in Aramco **Gas Pipelines** Company as part of a consortium

Feb 2022

Signed MOU with Jinko Power to explore solar farm and energy storage investments

Jun 2022

East Desalination Plant (KMEDP)1

Bought remaining **Desalination Plant**

1. Proposed acquisition of 50% stake in Marina East Water, owner of KMEDP. Transaction structure results in KIT becoming beneficiary of 100% economic interest in KMFDP.



Completed Three Acquisitions in 2H 2022

Accretive acquisitions that support long-term DIPU growth







	European Onshore Wind Platform	BKR2 – German Offshore Wind Farm	EMKH – Integrated Waste Platform
Description	 258MW operating onshore wind assets in Sweden and Norway, with 1.3GW¹ of pipeline opportunity across Sweden and the UK 	 465MW operating offshore wind farm in the North Sea off the coast of Germany, an area with strong wind resource 	 Leading integrated waste management player in South Korea
Operating partner	■ Fred Olsen Renewables AS (FORAS): one of the largest renewables independent power producers in Northern Europe with 788MW of operating wind farms and ~3.5GW pipeline in Scandinavia & UK as at 31 Mar 2022	 Ørsted AS: the largest developer and operator of offshore wind farms in the world with 7.5GW installed capacity and ~3.5GW under construction as at 7 Jul 2022 	 In-house O&M: best-in-class maintenance capabilities with value-add potential
Key highlights	✓ Built-in growth potential through de-risked asset dropdowns from FORAS	 ✓ Predictable cashflows substantially derisked by FiT regime ✓ Receives higher of the FiT or capture price 	✓ Evergreen business² with high barriers to entry, and increasing stricter regulations favoring incumbent players with scale
KIT equity contribution and effective stake	■ €131.2m (~S\$191.6m)³ ■ 13.4%³	■ €250m (~S\$365m) ³ ■ 20.5% ³	■ ₩296.7b (~S\$316.2m) ■ 52.0%

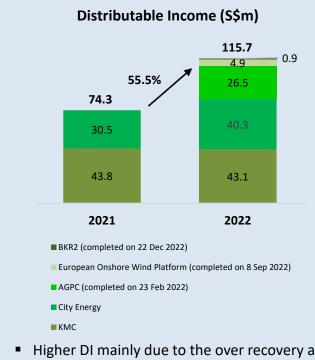
^{1.} As of 31 Mar 2022. FORAS is committed to inject and investors are committed to invest in 49% of eligible FORAS pipeline projects, up to the FundCo capital commitment of EUR480m or within 5 years from the entry into the Subscription Agreement.



^{2.} Landfill business commenced in Jan 2022 with a useful life of approx. 10 years.

^{3.} KIT invests as part of JVCo with KRI, where KIT contributes 82% share of the JVCo's required equity commitment. Total effective stake acquired by the JVCo is 16.3% in the European Onshore Wind Platform and 25.0% in BKR2. €131.2m represents the full capital commitment of which \$51.6m has been called.

Energy Transition



 Higher DI mainly due to the over recovery at City Energy, as well as maiden contributions from AGPC and wind farm assets

European renewable energy investments

- European Onshore Wind Platform and BKR2 continue to benefit from higher electricity prices
- Continue to monitor the energy regulatory policies in Europe

City Energy

- Customer base grew 2% YoY to 886,000 as at Dec 2022 with significant recovery from the F&B sector
- Optimised capital structure with \$400m loan facility in Jan 2023
- Continue to grow the EV charging business with new sites secured; expanding suite of smart home solutions

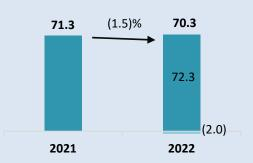
KMC

- Achieved 97.8% contracted availability for FY 2022
- No tariff exposure to the Singapore wholesale electricity market and no exposure to fluctuations in fuel prices



Environmental Services

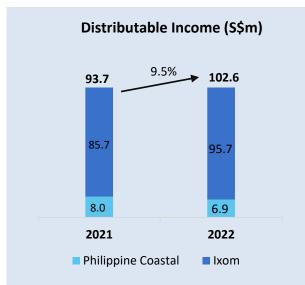
Distributable Income (S\$m)



- Singapore waste and water assets
- EMK (completed on 20 Oct 2022)
- Lower DI mainly due to an initial negative contribution from EMK as a result of regular maintenance and growth capex incurred for an incineration plant post-acquisition

- Eco Management Korea Holdings (EMK)
 - Re-appointed CEO; business integration in progress
 - Maintained full utilization of incineration business; oil refining and landfill business remained healthy
- Singapore waste and water assets: fulfilled contractual obligations; operations remained stable
- Signed MOU with Keppel Infrastructure to explore low carbon water solutions at the SingSpring Desalination Plant and the Ulu Pandan NEWater Plant
- Higher electricity costs at the Keppel Seghers Ulu Pandan NEWater
 Plant, offset by gains from energy efficiency at the SingSpring
 Desalination Plant which is fully passed through
- Senoko WTE Plant and Keppel Seghers Tuas WTE Plant generate their own electricity and have no exposure to energy price volatility

Distribution & Storage



- Higher DI from Ixom due mainly to continued strong performance across all business sectors
- Lower DI from Philippine Coastal due mainly to higher capex incurred on tank conversion

Ixom

- Completed three bolt-on acquisitions in FY 2022: Bituminous Products, Aromatic Ingredients and Pure Ingredients
- Robust performance with healthy demand across sectors
- Strategic review in progress, on track for conclusion by 1H 2023

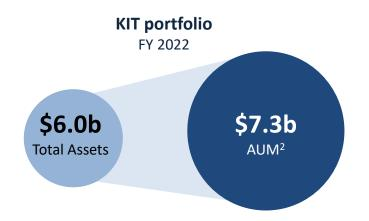
Philippine Coastal

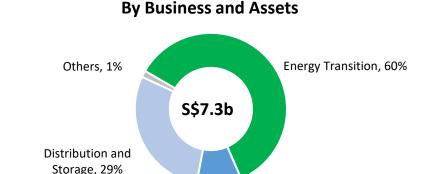
- Utilisation rate of 90.5% as at end-Dec 2022, up from 81% as at end-Sep 2022, supported by the reopening of the economy
- Completed tank conversion to support economic recovery and the increasing demand for economical grade gasoline
- Seeking expansion opportunities, including building new tanks in the Subic Bay Area

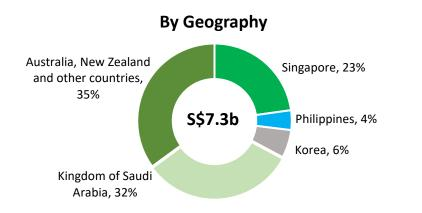
Inaugural Portfolio Revaluation

AUM of \$7.3b for FY 2022

- Improve portfolio transparency and better reflect asset values
- Conducted by independent third-party valuer,
 Ernst & Young¹
- Reflects enlarged portfolio AUM of \$7.3b for FY 2022







^{1.} Ixom's valuation is based on KIT's internal valuation, while valuations of the European Onshore Wind Platform, BKR2 and EMK are based on the enterprise value of the acquisitions.



Environmental Services, 10%

^{2.} Represents KIT's equity stake in the enterprise value of its investments plus cash held at the Trust.

Distributable Income

Stronger performance supported by portfolio growth

S\$'000	2H 2022	2H 2021	+/(-) %	FY 2022	FY 2021	+/(-) %
Energy Transition	78,916	31,285	>100.0	115,667	74,376	55.5
- City Energy	26,506	10,805	>100.0	40,274	30,528	31.9
- Aramco Gas Pipelines Company	26,533	-	NM	26,533	-	NM
- KMC	20,132	20,480	(1.7)	43,115	43,848	(1.7)
- European Onshore Wind Platform	4,875	-	NM	4,875	-	NM
- BKR2	870	-	NM	870	-	NM
Environmental Services	32,827	35,386	(7.2)	70,291	71,331	(1.5)
- Singapore waste and water assets	34,807	35,386	(1.6)	72,270	71,331	1.3
- EMK	(1,979)	-	NM	(1,979)	-	NM
Distribution & Storage	58,980	51,220	15.2	102,610	93,705	9.5
- Ixom	55,841	46,955	18.9	95,678	85,678	11.7
- Philippine Coastal	3,139	4,265	(26.4)	6,392	8,027	(13.6)
Subtotal	170,723	117,891	44.8	288,568	239,412	20.5
KIT and Holdco ¹	(35,798)	(26,330)	(36.0)	(66,075)	(47,202)	(40.0)
Distributable Income ²	134,925	91,561	47.4	222,493	192,210	15.8

^{1.} Comprises Trust expenses and distribution paid/payable to perpetual securities holders, management fees and financing costs. The higher costs were due to the issuance of the Series 2 perpetual securities on 9 Jun 2021 as well as the Series 3 and 4 Medium Term Notes on 1 Dec 2021 and 5 May 2022 respectively.

^{2. &}quot;Free Cash Flow to Equity" has been re-named to "Distributable Income (DI)", with no change to computation, i.e. DI is computed as Funds from Operations less mandatory debt repayment and other charges, credits or adjustments as deemed appropriate by the Trustee-Manager.

Balance Sheet

Building a strong balance sheet to support growth plans

- Comfortable debt headroom for growth: Approx. \$300m to 45% net gearing level
- Undrawn committed credit facilities: \$184m
- Mitigating impact of currency fluctuations: 70.5% foreign distributions hedged
- Weighted average term to maturity: Approx. 2.6 years for debt profile

()°	Net gearing 39.8%
	Weighted average interest rate 3.7%
DEBT	Net debt / EBITDA 5.1x
	Loans hedged 72.0%

Balance Sheet (S\$'m)	31 Dec 2022	31 Dec 2021
Cash	536	817
Borrowings	2,907	1,730
Net debt	2,371	913
Total assets	5,963	4,501
Total liabilities	4,056	2,761
Annualised Group EBITDA	465 ^{1,2,4}	318 ^{3,4}

^{1.} Excludes gain on Ixom's divestment of Fiji business (\$\$0.5m), one-off acquisition related cost incurred for new investments (\$\$58.8m), impairment loss on the Lista onshore wind farm in Norway (\$\$7.7m) and investment in Philippine Coastal (\$68.1m), unrealized exchange gain (\$\$0.4m), fair value gain on the investment in AGPC (\$\$20.8m). Group annualised EBITDA would be \$\$352.1m without the adjustments.

^{2.} Includes annualised share of profits from BKR2 and European Onshore Wind Platform based on equity accounting.

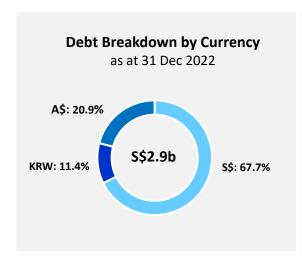
^{3.} Excludes loss on derecognition of Basslink following the voluntary administration (\$\$161.9m), one-off acquisition related cost incurred and expenses related to a fair value review exercise undertaken by Ixom following its acquisitions of assets and businesses (\$\$6.5m), impairment loss on Ixom's assets mainly in relation to the cessation of operations of a long-term customer (\$\$21.7m). Group EBITDA is \$\$127.5m without the adjustments.

^{4.} Includes annualised share of profits from Philippine Coastal based on equity accounting.

Capital Management

Well-diversified debt maturity profile

- Utilised \$580m of equity bridge loans (EBL) in 2022 to partially fund the acquisition of EMK and investment in BKR2: To tap the debt and equity markets for repayment within the year
- Approx. 72% of floating interest rates hedged¹ as at 31 Dec 2022, 90% excluding EBL
 - a 100 bps change in interest rate would have an ~4% impact to FY 2022's Distributable Income; ~1% impact excluding EBL
- Optimised capital structure: City Energy obtained \$400m loan facility in Jan 2023
- Reviewing KMC's capital structure, including the \$700m sustainability-linked loan which will commence amortisation in 2023





- 1. Based on a consolidated group debt, including the EBL.
- $2. The \ maturity \ of \ the \ Ixom \ RCF \ facility \ is \ in \ February \ 2024.$



Sustainability at the Core

On track to achieve ESG targets



Expanded portfolio in the Energy Transition and Environmental Services segments

- Progressing with decarbonisation roadmap: carbon emission intensity reduced by 21% YoY to approx. 8,700 tCO2e/\$m, an approx. 20% drop from 2019's level
- Increased exposure to renewables from 0% to approx. 10% of AUM as at 31 Dec 2022



Further leadership commitment to ESG

- Formed dedicated Board ESG Committee
- KIFM is a signatory to the UN-supported Principles for Responsible Investment, under the membership of Keppel Capital
- Greater transparency on climate-related risks and opportunities: progressive implementation of the Taskforce on Climate-related Financial Disclosures (TCFD) framework



Continue to promote workplace diversity and develop human capital

- Maintained at least 30% of female directors on the Board
- Achieved at least 75% in employee engagement score; achieved >23 training hours per employee
- Contributed > 1,000 volunteering hours, together with Keppel Capital

Advancing Sustainability, Driving Performance

Committed to achieving operational excellence that is led by our environmental, social and governance strategy and sustainability initiatives



2 WTE plants with a combined capacity to **treat approx. 40% of Singapore's incinerable waste,** and diverting waste from landfill



Capable of processing up to 19% of desalinated water and 36% of NEWater supply in Singapore



Published KIT's first Sustainability Report for FY2016 in accordance with the Global Reporting Initiative (GRI) guidelines



Keppel Capital supports the United Nations (UN) Global Compact



KIT's first sustainability-linked loans for the Keppel Merlimau Cogen Plant



Align sustainability approach with nine out of 17 UN Sustainable Development Goals

Expanded reporting

to include business

air travel activities

emissions for FY2020

under Scope 3







Set ESG Alignment with the targets Task Force on

Task Force on Climate-Related Financial Disclosures

2022



2024

2030

Key environmental targets



30% carbon intensity reduction by 2030 from 2019 levels



Increase exposure to renewable energy by up to 25% of equity-adjusted AUM by 2030

2021



2020









Continued Community Engagements

Uplifting communities wherever we operate

Keppel Capital dedicated more than 1,000 volunteering hours to support community outreach efforts in FY 2022

Tree planting at the Labrador Nature Reserve, as part of Keppel's pledge to plant 10,000 trees in Singapore over the next 5 years to enhance biodiversity and beautify the city.









Resumed outings with beneficiaries from the Muscular Dystrophy Association (Singapore) (MDAS): Visited River Wonders and Art Science Museum; organised activities such as ice-cream making and year-end carnival





Additional Information

Portfolio Overview as at 31 Dec 2022

		Description	Customer and contract terms	Primary source of cash flows	Total Assets (S\$'m)
	City Energy	Sole producer and retailer of piped town gas	Over 886,000 commercial and residential customers	Fixed margin per unit of gas sold, with fuel and electricity costs passed through to consumer	
uo	Keppel Merlimau Cogen	1,300MW combined cycle gas turbine power plant	Capacity Tolling Agreement with Keppel Electric until 2030 with option for 10- year extension (land lease till 2035, with 30-year extension)	Fixed payments for meeting availability targets	
gy Transition	Aramco Gas Pipelines Company	Holds a 20-year lease and leaseback agreement over the usage rights of Aramco's gas pipelines network	20 years quarterly tariff from Aramco, one of the largest listed companies globally (A1 credit rating)	Quarterly tariff payments backed by a minimum volume commitment for 20 years with built in escalation	3,002.9
Energy	European Onshore Wind Platform	Initial Portfolio of three wind farm assets in Sweden and Norway with a combined capacity of 258 MW	All electricity produced sold to local grid	Sale of electricity to the local grid	
	BKR2	A 465 MW operating offshore wind farm located in the North Sea off the coast of Germany	20-year power purchase agreement with Orsted till 2038	Operates under the German EEG 2014 with an attractive Feed-in-Tariff and guaranteed floor price till 2038	



Portfolio Overview as at 31 Dec 2022

	_		Description	Customer and contract terms	Primary source of cash flows	Total Assets (S\$'m)
		Senoko WTE Plant	Waste-to-energy plant with 2,310 tonnes/day waste incineration concession	NEA, Singapore government agency - concession until 2024 (Singapore - AAA credit rating)	Fixed payments for availability of incineration capacity	
ervices		Tuas WTE Plant	Waste-to-energy plant with 800 tonnes/day waste incineration concession	NEA, Singapore government agency - concession until 2034 (Singapore - AAA credit rating)	Fixed payments for availability of incineration capacity	
Environmental Services		Ulu Pandan NEWater Plant	One of Singapore's largest NEWater plants, capable of producing 148,000m ³ /day ⁽¹⁾	PUB, Singapore government agency - concession until 2027 (Singapore - AAA credit rating)	Fixed payments for the provision of NEWater production capacity	1,262.9
Environn	MILLER	SingSpring Desalination Plant	Singapore's first large-scale seawater desalination plant, capable of producing 136,380m3/day of potable water	PUB, Singapore government agency - concession until 2025 (land lease till 2033) (Singapore - AAA credit rating)	Fixed payments for availability of output capacity	
		ЕМК	Leading integrated waste management services player in South Korea	Variety of customers including government municipalities and large industrial conglomerates	Payments from customers for delivery of products and provision of services based on agreed terms	
tribution & Storage		lxom	Manufacturer and distributor of water treatment chemicals, industrial and specialty chemicals in Australia and New Zealand	Over 8,000 customers comprising municipals and blue-chip companies	Payments from customers for delivery of products and provision of services based on agreed terms	1,496.0
Distribution Storage		Philippine Coastal	The largest petroleum products storage facility in the Philippines, located in the tax-friendly Subic Bay Freeport Zone	Blue-chip customers	USD-denominated "take-or-pay" contracts with no direct exposure to petroleum price and volume risk	1,430.0

Diversified Portfolio with Maiden Investment in the Middle East

Completed the investment in Aramco Gas Pipelines Company

- Part of a global consortium to acquire a 49% stake in Aramco Gas Pipelines Company, which holds a 20-year lease-and-lease-back agreement over the usage rights of Aramco's gas pipelines network
- Aramco Gas Pipelines Company will receive quarterly tariff payments backed by a minimum volume commitment from Aramco, which will retain full ownership and operational control of the gas pipelines network
- World's largest energy infrastructure deal in 2021, investing alongside leading infrastructure investors including BlackRock Real Assets and Saudi-based Hassana Investment Company

Investment merits:

- ✓ Invest in a strong and growing business backed by favourable gas demand dynamics
- ✓ Top-tier counterparty with strong operational track record
- ✓ Strongly contracted nature of investment with downside protection
- ✓ Supports the transition of the Saudi economy towards a more sustainable energy future
- ✓ Enhances resiliency of KIT's portfolio





Lease Perimeter

Aramco's gas pipelines and related critical assets

KIT's Equity Investment

US\$250m

Making Headway in the Renewable Energy Market in Europe

Attractive portfolio of windfarm assets across the Nordics and UK

- Acquired a 49% stake in onshore wind platform with KLP, MEAG and Keppel Corp
- Initial Portfolio with 258MW of operating projects and 1.3GW of pipeline potential¹ across the Nordics and UK
- Prudent transaction structure with attractive risk allocation, enabling KIT to further optimise its portfolio risk-adjusted returns
- Accretive investment that enhances cash flow resiliency

Key Terms of Proposed Investment

Seller	Fred. Olsen Renewables AS (FORAS), a strong and reputable operating partner		
Equity Commitment	Investment of €160m (S\$233.6m) for KIT and KRI, of which €58.7m (S\$85.7m) for Initial Portfolio		

- 1. As of 31 Mar 2022. FORAS is committed to inject, and investors are committed to invest in 49% of eligible FORAS pipeline projects, up to the FundCo capital commitment of EUR480m or within 5 years from the entry into the Subscription Agreement.
- 2. As of 31 Mar 2022. Consented projects are pipeline projects that obtained all permits.
- 3. Based on current expectations.
- 4. As of 31 Mar 2022. Include other onshore wind development projects in Sweden or the UK owned and controlled directly or indirectly 100% by FORAS which have a reasonable prospect of reaching FID within 5 years from the entry into the Subscription Agreement.

Initial Portfolio



Consented portfolio²

Projects with combined capacity of 305MW, expecting to reach FID within next 3 years³

Additional pipeline4

Additional eligible Projects with combined capacity of 955MW



Increased Exposure in Renewables with Offshore Wind Investment

Well-located windfarm in Germany backed by an attractive Feed-In Tariff (FiT) regime

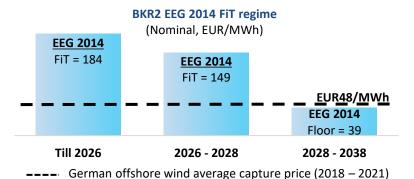
- Jointly investing with Keppel Corporation to acquire a 25%¹ stake in BKR2, a 465MW operating German offshore wind farm with a remaining useful life of 31 years² until 2053
- BKR2 is operated by Ørsted through a 20-year operation and maintenance (O&M) agreement until 2038: operational costs largely fixed, covering scheduled maintenance
- Located next to Wadden Sea where new wind farms are unlikely to be built as it is an UNESCO World Heritage site
- High wind resource availability in the North Sea: high capacity factor of >40% with low variability of <10% between P90 and P50

Key Terms of Proposed Investment				
Seller	Gulf Energy Development			
Purchase Consideration	Total: €305.0m (S\$445.3m)³ (KIT: €250.1m (S\$365.1m))			





Fixed FiT underpinned by the German renewable energy law is significantly above the average wind capture price



1. KIT will hold an effective stake of approx. 20.5% and Keppel Corporation will hold an effective stake of approximately 4.5% in the BKR2 wind farm through Keppel Renewable Investments (KRI).

2. Assuming successful extension of the initial 25-year offshore permit.

KRI is a wholly owned subsidiary of Keppel Corporation.

3. Excluding acquisition and transaction costs. Based on EUR/SGD of 1.46.



Acquisition of a Leading Waste Platform in South Korea

Draw on proprietary expertise across Keppel ecosystem to value-add and grow EMK

- Jointly acquired Eco Management Korea (EMK) with Keppel entities;
 KIT holds 52% majority interest
- Rare opportunity to acquire a waste management platform of scale in South Korea
- Waste management market supported by strong tailwinds
- Capitalise on EMK's strong market position and industrial track record for capacity expansion and pursue bolt-on acquisitions

 Key Terms of Proposed Acquisition

 Seller
 IMM Investment and Korea Development Bank Private Equity

 Purchase Consideration
 Total: KRW 570.6b (approx \$\$608.1m¹) (RIT's interest: KRW 296.7b (approx \$\$316.2m¹)

1. Based on an exchange rate of S\$1: KRW 940.

EMK is a leading integrated waste management player in South Korea



Solid

3rd largest

incineration capacity in South Korea (404 tons/day)



Liquid

Largest

waste oil refining player in South Korea (154 tons/day)



Landfill

4th largest

landfill capacity in South Korea, and 2nd largest in Yeongnam area

2H 2022: Distributable Income

\$\$'000	Energy Transition	Environmental Services	Distribution & Storage	Corporate ¹	Group
Profit after tax	26,509	(7,550)	30,648	(56,780)	(7,173)
Add/(less) adjustments:					
Reduction in concession / lease receivables	28	31,005	_	_	31,033
Transaction costs in relation to acquisition ²	_	759	13,636	12,600	26,995
Tax paid	(1,053)	(1,566)	(11,066)	(2)	(13,687)
Maintenance capex	(7,459)	(2,714)	(15,148)	-	(25,321)
Non-cash interest	387	1,393	1,354	150	3,284
Income tax expense	2,198	(4,167)	14,676	(705)	12,002
Depreciation and amortisation	41,816	9,536	30,341	-	81,693
Share of results of joint venture	2,274	-	(2,625)	-	(351)
QPDS interest expenses to KIT	35,313	10,414	-	(45,727)	_
Perp securities holder	-	-	-	(13,687)	(13,687)
FFO from joint venture	6,582	-	3,837	-	10,419
Payment of upfront fee and legal fees	(200)	-	-	-	(200)
Other adjustments	(26,694)	(46)	(4,737)	68,353	36,876
NCI	(785)	-	(1,236)	-	(2,021)
Funds from Operations	78,916	37,064	59,680	(35,798)	139,862
Less: Mandatory debt repayment	-	(4,237) ³	(700)	-	(4,937)
Distributable Income	78,916	32,827	58,980	(35,798)	134,925

^{1.} Comprises Trust expenses and distribution paid/payable to perpetual securities holders, management fees and financing costs



^{2.} Due to one-off acquisition related cost incurred for new investments which are reversed through "Transaction costs in relation to acquisition" to reflect actual funds from operations

^{3. 100%} of SingSpring debt repayment

2H 2021: Distributable Income

\$\$'000	Energy Transition	Environmental Services	Distribution & Storage	Corporate ¹	Group
Profit/(loss) after tax	(33,448)	(1,373)	41,167	(129,694)	(123,348)
Add/(less) adjustments:					
Reduction in concession / lease receivables	24	30,096	_	_	30,120
Transaction costs in relation to acquisition ²	_	_	4,078	_	4,078
Tax paid	(2,011)	(1,591)	(7,988)	(7)	(11,597)
Maintenance capex	(10,173)	(10)	(16,324)	-	(26,507)
Non-cash interest	373	6	2,168	60	2,607
Income tax expense	(1,585)	(119)	13,230	(9)	11,517
Depreciation and amortisation	41,731	3,715	40,725	-	86,171
Share of results of joint venture	_	_	(1,136)	_	(1,136)
QPDS interest expenses to KIT	35,312	9,923	-	(45,235)	-
Perp securities holder	_	_	_	(13,685)	(13,685)
FFO from joint venture	_	_	4,935	-	4,935
Payment of upfront fee and legal fees	_	_	_	_	_
Other adjustments 5	(263)	145	1,299	162,240	163,421
NCI	1,325	(2,441)	(587)	-	(1,703)
Funds from Operations	31,285	38,351	81,567	(26,330)	124,873
Less: Basslink's FFO	_	_	(29,677) ³	-	(29,677)
Less: Mandatory debt repayment	-	(2,965) 4	(670)	-	(3,635)
Distributable Income	31,285	35,386	51,220	(26,330)	91,561

^{1.} Comprises Trust expenses and distribution paid/payable to perpetual securities holders, management fees and financing costs



^{2.} Due to one-off acquisition related cost incurred for Ixom acquisitions which are reversed through "Transaction costs in relation to acquistion" to reflect actual funds from operations at Ixom

^{3.} Not dependent on Basslink's cash flows for distribution

^{4. 70%} of SingSpring debt repayment

^{5.} Other adjustments include loss on the derecognition of Basslink following its voluntary administration on 12 Nov 2021

FY2022: Distributable Income

\$\$'000	Energy Transition	Environmental Services	Distribution & Storage	Corporate ¹	Group
Profit after tax	(4,064)	(9,523)	66,324	(55,566)	(2,829)
Add/(less) adjustments:					
Reduction in concession / lease receivables	54	61,848	_	_	61,902
Transaction costs in relation to acquisition ²	-	759	18,757	39,304	58,820
Tax paid	(2,062)	(3,082)	(34,754)	(5)	(39,903)
Maintenance capex	(12,538)	(2,764)	(25,429)	-	(40,731)
Non-cash interest	762	1,398	2,802	254	5,216
Income tax expense	3,062	(3,807)	26,856	202	26,313
Depreciation and amortisation	82,285	13,252	61,148	-	156,685
Share of results of joint venture	2,274	-	(6,661)	-	(4,387)
QPDS interest expenses to KIT	70,049	20,659	-	(90,708)	-
Perp securities holder	-	-	-	(27,150)	(27,150)
FFO from joint venture	6,582	-	8,311	-	14,893
Payment of upfront fee and legal fees	(200)	-	-	(758)	(958)
Other adjustments ⁴	(27,725)	24	(10,920)	68,352	29,731
NCI	(2,812)	-	(2,443)	-	(5,255)
Funds from Operations	115,667	78,764	103,991	(66,075)	232,347
Less: Mandatory debt repayment	-	(8,473)3	(1,381)	-	(9,854)
Distributable Income	115,667	70,291	102,610	(66,075)	222,493

^{1.} Comprises Trust expenses and distribution paid/payable to perpetual securities holders, management fees and financing costs



^{2.} Due to one-off acquisition related cost incurred for new investments which are reversed through "Transaction costs in relation to acquistion" to reflect actual funds from operations

^{3. 100%} of SingSpring debt repayment

^{4.} Other adjustments include reversal of fair value gain on the investment in AGPC and impairment loss on the investment in Philippine Coastal

FY2021: Distributable Income

\$\$'000	Energy Transition	Environmental Services	Distribution & Storage	Corporate ¹	Group	
Profit/(loss) after tax	(59,400)	(2,390)	27,117	(98,707)	(133,380)	
Add/(less) adjustments:						
Reduction in concession / lease receivables	46	60,400	_	-	60,446	
Transaction costs in relation to acquisition 2	-	-	4,803	-	4,803	
Tax paid	(4,008)	(3,018)	(19,064)	(39)	(26,129)	
Maintenance capex	(13,603)	(31)	(25,783)	_	(39,417)	
Non-cash interest	735	12	4,763	110	5,620	
Income tax expense	160	(208)	15,974	9	15,935	
Depreciation and amortisation	83,464	7,430	86,124	-	177,018	
Share of results of joint venture	-	-	(885)	-	(885)	
QPDS interest expenses to KIT	70,049	19,684	-	(89,733)	-	
Perp securities holder	-	-	-	(21,531)	(21,531)	
FFO from joint venture	-	-	8,697	-	8,697	
Payment of upfront fee and legal fees	(248)	-	-	-	(248)	
Other adjustments ⁵	(2,893)	264	39,379	162,689	199,439	
NCI	74	(4,880)	(1,434)	-	(6,240)	
Funds from Operations	74,376	77,263	139,691	(47,202)	244,128	
Less: Basslink's FFO	-	_	(45,316)3	-	(45,316)	
Less: Mandatory debt repayment	-	(5,932) 4	(670)	-	(6,602)	
Distributable Income	74,376	71,331	93,705	(47,202)	192,210	

^{1.} Comprises Trust expenses and distribution paid/payable to perpetual securities holders, management fees and financing costs



^{2.} Due to one-off acquisition related cost incurred for Ixom acquisitions which are reversed through "Transaction costs in relation to acquisition" to reflect actual funds from operations at Ixom

^{3.} Not dependent on Basslink's cash flows for distribution

^{4. 70%} of SingSpring debt repayment

^{5.} Other adjustments include fair value movements on long term interest rate hedge and loss on the derecognition of Basslink following its voluntary administration on 12 Nov 2021

FY2022: Businesses and Assets Results Summary

City Energy

S\$'000	FY2022	FY2021	Change %	\$\$'000	FY2022	FY2021	Change %
Revenue	389,528	321,356	21.2	Revenue	132,226	132,272	(0.0)
Other income	1,780	1,735	2.6	Other income	66	46	42.1
Other (losses)/gains – net	(216)	73	N/M	Other (losses)/gains – net	(365)	19	N/M
Expenses				Expenses			
Operating costs	(305,144)	(253,511)	20.4	Operating costs	(29,339)	(26,454)	10.9
Staff costs	(24,171)	(22,070)	9.5	Staff costs		-	-
Depreciation and amortisation	(3,824)	(3,396)	12.6	Depreciation and amortisation	(78,461)	(80,068)	(2.0)
Finance costs	(30,613)	(30,600)	0.0	Finance costs	(98,474)	(98,642)	(0.2)
Profit before tax	27,340	13,587	>100.0	Loss before tax	(74,347)	(69,965)	6.3
Income tax expense	(5,135)	(2,554)	>100.0	Income tax credit	9,120	2,394	>100.0
Net profit after tax	22,205	11,033	>100.0	Net loss after tax	(65,227)	(67,572)	(3.5)
Funds from operations attributable to KIT	40,274	30,528	31.9	Funds from operations attributable to KIT	43,114	43,848	(1.7)
EBITDA	61,578	47,447	29.8	EBITDA	105,402 2	105,836	(0.4)

KMC



^{1.} Exclude unrealized exchange gain (S\$0.2m)

^{2.} Exclude unrealized exchange gain (S\$0.02m)

FY2022: Businesses and Assets Results Summary

Singapore waste and water assets

Change \$\$'000 FY2022 FY2021 Revenue 103,249 91,932 12.3 Other income 739 1.403 (47.4)Expenses Operating costs (81,256)(66,863)21.5 Staff costs Depreciation and amortisation (7,465)(7,430)0.5 Finance costs (21,478)(21,641)(8.0)Loss before tax (6,211)(2,599)>100.0 Income tax (expense)/credit (1,077)N/M 209 Net loss after tax (7,288)(2,390)>100.0 Funds from operations attributable to KIT 80,744 77,263 4.5 **EBITDA** 22,490 26,444 (15.0)

EMK

KRW'000,000	For the 2 months ended 31 Dec 2022
Revenue	19,372
Other income	575
Other (losses)/gains – net	(514)
Expenses	
Operating costs	(10,171)
Staff costs	(3,177)
Depreciation and amortisation	(5,398)
Finance costs	(7,327)
Loss before tax	(6,640)
Income tax credit	4,556
Net loss after tax	(2,084)
Funds from operations attributable to KIT	(1,846)
EBITDA	6,320 ¹

^{1.} Exclude one-off acquisition related cost incurred during the period (KRW 513.4m)

FY2022: Businesses and Assets Results Summary

Ixom

A\$'000	FY2022	FY2021	Change %
Revenue	1,386,745	1,016,750	36.4
Other (expense)/income	192	2,111	(90.9)
Other (losses)/gains – net	465	(14,268)	N/M
Expenses			
Operating costs	(1,046,174)	(733,296)	42.7
Staff costs	(160,383)	(140,692)	14.0
Depreciation and amortisation	(63,583)	(69,627)	(8.7)
Finance costs	(27,298)	(23,909)	14.2
Profit before tax	89,964	37,069	>100.0
Income tax expense	(27,926)	(15,777)	77.0
Net profit after tax	62,038	21,292	>100.0
Funds from operations attributable to KIT	99,488	84,619	17.6
EBITDA	199,053 ¹	158,438	25.6



^{1.} Exclude one-off acquisition related costs incurred (A\$19.5m), unrealized exchange gain (A\$0.6m) and gain on Ixom's divestment of Fiji business (A\$0.5m)

Important Notice

The information contained in this presentation is for information purposes only and does not constitute or form part of, and should not be construed as, any offer or invitation to sell or issue or any solicitation of any offer or invitation to purchase or subscribe for any units ("Units") in Keppel Infrastructure Trust ("KIT") or rights to purchase Units in Singapore, the United States or any other jurisdiction. This presentation is strictly confidential to the recipient, may not be reproduced, retransmitted or further distributed to the press or any other person, may not be reproduced in any form and may not be published, in whole or in part, for any purpose to any other person with the prior written consent of the Trustee-Manager (as defined hereinafter). This presentation should not, nor should anything contained in it, form the basis of, or be relied upon in any connection with any offer, contract, commitment or investment decision whatsoever and it does not constitute a recommendation regarding the Units.

The past performance of KIT is not necessarily indicative of its future performance. Certain statements made in this presentation may not be based on historical information or facts and may be "forward-looking" statements due to a number of risks, uncertainties and assumptions. Representative examples of these factors include (without limitation) general industry and economic conditions, interest rate trends, cost of capital and capital availability, competition from similar businesses and governmental and public policy changes, and the continued availability of financing in the amounts and terms necessary to support future business. Such forward-looking statements speak only as of the date on which they are made and KIT does not undertake any obligation to update or revise any of them, whether as a result of new information, future events or otherwise. Accordingly, you should not place undue reliance on any forward-looking statements.

Prospective investors and unitholders of KIT ("Unitholders") are cautioned not to place undue reliance on these forward-looking statements, which are based on the current view of Keppel Infrastructure Fund Management Pte. Ltd. (as trustee-manager of KIT) ("Trustee-Manager") on future events. No representation or warranty, express or implied, is made as to, and no reliance should be placed on, the fairness, accuracy, completeness or correctness of the information, or opinions contained in this presentation. The information is subject to change without notice, its accuracy is not guaranteed, has not been independently verified and may not contain all material information concerning KIT. The information set out herein may be subject to updating, completion, revision, verification and amendment and such information may change materially. The value of Units and the income derived from them may fall as well as rise. Units are not obligations of, deposits in, or guaranteed by, KIT, the Trustee-Manager or any of its affiliates and/or subsidiaries. An investment in Units is subject to investment risks, including the possible loss of the principal amount invested.

Investors have no right to request the Trustee-Manager to redeem their Units while the Units are listed. It is intended that Unitholders may only deal in their Units through trading on Singapore Exchange Securities Trading Limited ("SGX-ST"). Listing of the Units on SGX-ST does not guarantee a liquid market for the Units.

The information contained in this presentation is not for release, publication or distribution outside of Singapore (including to persons in the United States) and should not be distributed, forwarded to or transmitted in or into any jurisdiction where to do so might constitute a violation of applicable securities laws or regulations.

This presentation is not for distribution, directly or indirectly, in or into the United States. No Units are being, or will be, registered under the U.S. Securities Act of 1933, as amended ("Securities Act"), or the securities laws of any state of the U.S. or other jurisdiction and no such securities may be offered or sold in the U.S. except pursuant to an exemption from, or in a transaction not subject to, the registration requirements of the Securities Act and any applicable state or local securities laws. No public offering of securities is being or will be made in the U.S. or any other jurisdiction.

